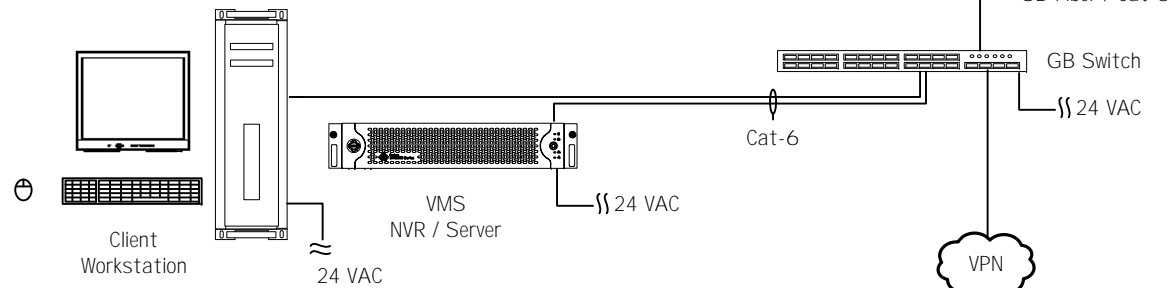


Layer 1 – 10/100mb Edge

Layer 1 – 10/100mb Edge

Layer 2 – GB Uplink

Layer 2 – GB Uplink

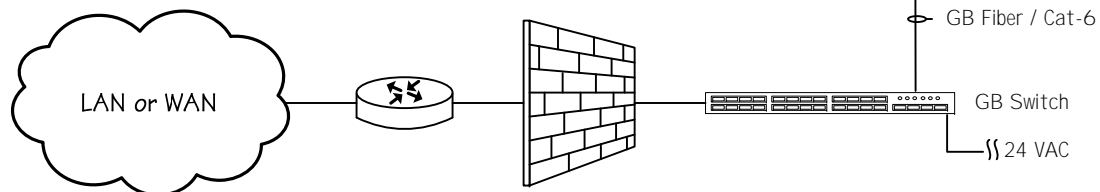



Layer 2 – GB Uplink

Layer 2 – GB Uplink

Layer 3 – GB Core

Layer 3 – GB Core



	IP Network Design	
	ILA	